

Order MLKC100

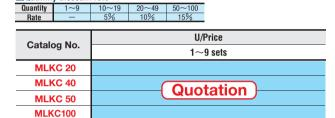
Quantity discount rate

Catalog No.

Delivery

SGP Stock

For area out of Singapore please refer to P.i.

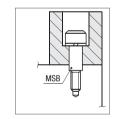


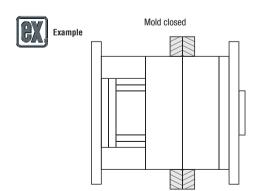
Features

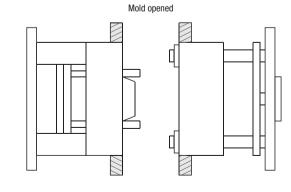
- \bullet MLKC40 \cdot 100 comparing with conventional products are 50% $\sim\!60\%$ compacter.
- Is easier to install compared with other types of mold locking units.
- Requires little slowing down for mold closing. (making the molding cycle more efficient)

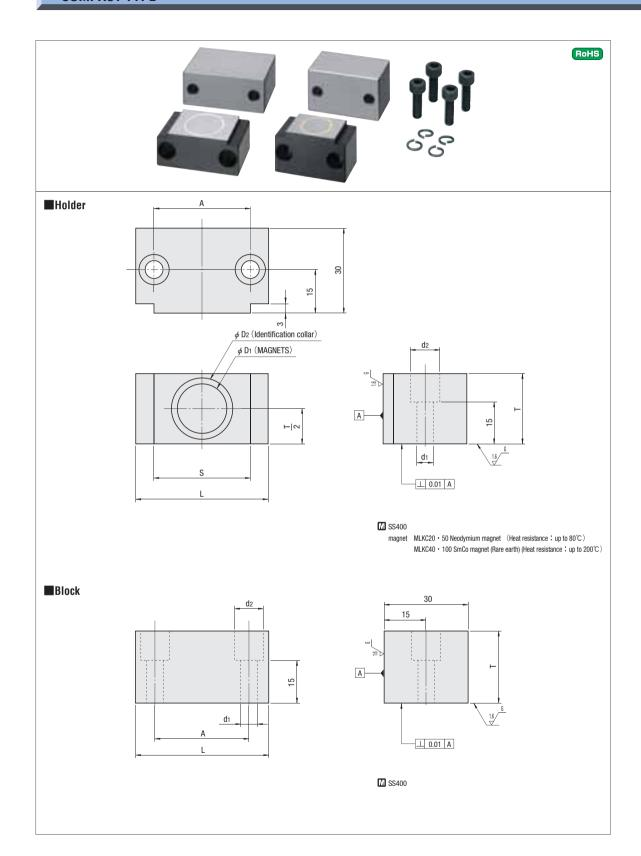
How to Mount

- Install the magnet lock sets with the mold closed.
 Place them onto the mold's center, and fasten with the supplied bolts.
- Install them so that the magnetic face is in parallel to the parting line.
- Finish the plate surfaces so that the lock's magnets tightly couple together.
- Use MSB Shoulder Bolts if bolt breakage is anticipated.
 To use a MSB Shoulder Bolt, make sure to create a counterbore on the plate.
 Finish the counterbore into H7 or so.









Stocks Availability Subjected to Prior Sales. 116